COMMERCIAL MODELS: 199 THRU 825 CATALOG NO. 9300.25 Effective: 08-15-17 Replaces: 01-01-17

## RAYPAK ILLUSTRATED PARTS LIST

MODEL SIZES: 199, 260, 330, 400, 510. 625, 725, 825

MODEL TYPES: T, Ta, Tb, Tc, Td, Tx, WT, THWS, TIP, TIPR

DATES OF MANUFACTURE: 08-01-81 THRU 09-30-82

MODELS: T, Ta, Tb, Tc, Td, Tx BUILT FOR MODELS 510 THRU 825 ONLY

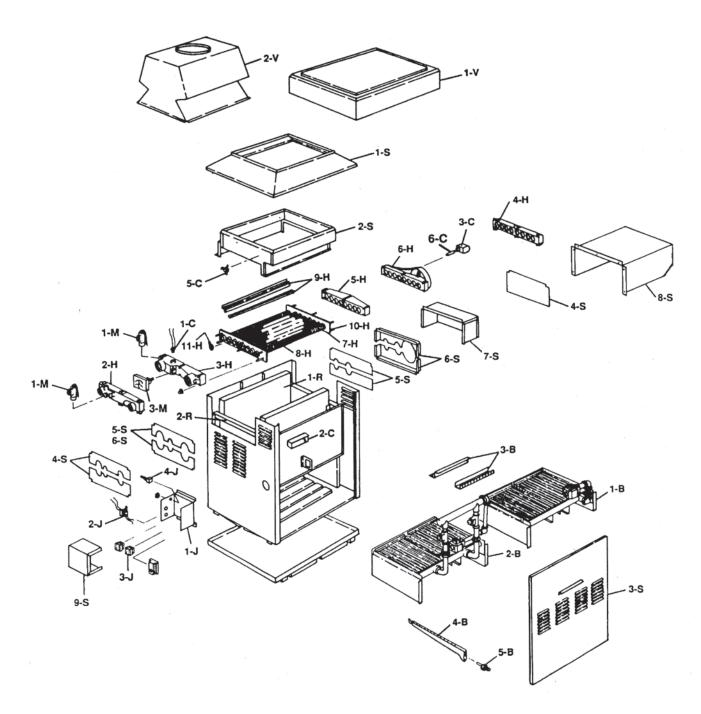
MODELS: TIP, TIPR, BUILT FOR MODELS 330 THRU 825 ONLY

THE PARTS LISTED ARE FOR STANDARD EQUIPMENT FOR THIS MODEL TYPE. RAYPAK RESERVES THE RIGHT TO SUBSTITUTE, DELETE OR CHANGE ANY PART WITHOUT NOTIFICATION. THE ADDITION OF OPTIONS MAY ALSO CHANGE SOME OF THE PARTS. ORDER REPLACEMENT PARTS FROM ACTUAL HEATER COMPONENTS.

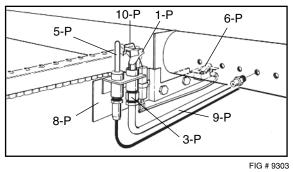


FOR DETAILED INSTRUCTIONS, SEE "HOW TO USE YOUR RAYPAK ILLUSTRATED PARTS LIST", CATALOG NO. 9001.10





## HONEYWELL STANDING PILOT



## HONEYWELL IID PILOT

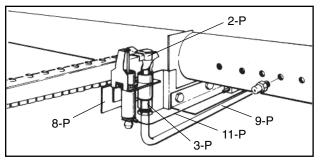


FIG # 9293

CALL		1							
OUT	DESCRIPTION	199	260	330	400	510	625	725	825
В	BURNER TRAY								
1-B	Burner Tray w/Burners (Sea Level)*	N/A	N/A	001851F	001852F	001853F	001855F	001857F	001859F
1	Burner Tray w/o Burners (Sea Level)*	N/A	N/A	001863F	001864F	001865F	001867F	001869F	001871F
2-B	Burner Tray w/Burners (Sea Level)*					001854F	001856F	001858F	001860F
	Burner Tray w/o Burners (Sea Level)*					001866F	001868F	001870F	001872F
3-B	Burner Spacer/Hold Down Bracket Kit	N/A	N/A	001875F	001876F	001877F	001878F	001879F	001880F
4-B	Burner	301210/12	301210/16	301210/20	301210/24	301210/31	311210/38	301210/44	301210/50
5-B	Burner Orifice Nat. (Sea Level)* #48	350077/12	350077/16	350077/20	350077/24	350077/31	350077/38	350077/44	350077/50
1	Burner Orifice Pro. (Sea Level)* #57	350083/12	350083/16	350083/20	350083/24	350083/31	350083/38	350083/44	350083/50
С	CONTROLS								
1-C	Auto Hi Limit Fixed (T, TA)	008554F	008554F	008554F	008554F	008554F	008554F	008554F	008554F
2-C	Manual Hi Limit (THWS, TIP)	007144F	007144F	007144F	007144F	007144F	007144F	007144F	007144F
	Auto Reset Dual Stat (TC, WT)	004092F	004092F	004092F	004092F	004092F	004092F	004092F	004092F
1	Manual Reset Dual Stat (TX)					004092F	004092F	004092F	004092F
	Adj Auto Hi Limit (TB, TD, TIPR)	007141F	007141F	007141F	007141F	007141F	007141F	007141F	007141F
1	Controller Modulating (TA)					N/A	N/A	N/A	N/A
	Controller 2 Stage (TB)	007392F	007392F	007392F	007392F	007392F	007392F	007392F	007392F
	Controller B3 (TX)					001893F	001893F	001893F	001893F
1	Controller B5 (TX)					N/A	N/A	N/A	N/A
3-C	Flow Switch (TD, TIP, TIPR)	007142F	007142F	007142F	007142F	007142F	007142F	007142F	007142F
4-C	Low Water Cutoff (Not Shown)	006202F	006202F	006202F	006202F	006202F	006202F	006202F	006202F
5-C	Thermostat Economaster	003609F	003609F	003609F	003609F	003609F	003609F	003609F	003609F
6-C	Flow Switch Paddle	004079F	004079F	004079F	004079F	004079F	004079F	004079F	004079F
G	GAS VALVES			(SEE G	AS VALVE RE	PLACEMENT	CHART)		
Н	HEAT EXCHANGER								
1-H	Heat Exchange Assy. Brass 1 1/4"	N/A	N/A	N/A					
	Heat Exchange Assy. Cast Iron 2"			N/A	N/A	N/A	N/A	N/A	N/A
1	Heat Exchange Assy. Brass 2"			N/A	N/A	N/A	N/A	N/A	N/A
	Heat Exch. Assy. Cast Iron w/Pump Header			N/A	N/A	N/A	N/A	N/A	N/A
	Heat Exch. Assy. Brass w/Pump Header			N/A	N/A	N/A	N/A	N/A	N/A
	Heat Exch. Assy Cast Iron w/Pump Header Tip			N/A	N/A	N/A	N/A	N/A	N/A
	Heat Exch. Assy. Brass w/Pump Header Tip			N/A	N/A	N/A	N/A	N/A	N/A
1	Heat Exch. Assy. Cast Iron Cupro Tip			N/A	N/A	N/A	N/A	N/A	N/A
	Heat Exch. Assy. Brass Cupro Tip	N1/A	N1/A	N/A	N/A	N/A	N/A	N/A	N/A
2-H	Inlet/Outlet Header Brass 1 1/4"	N/A	N/A	N/A	N1/A	N1/A	NI/A	N1/A	N1/A
3-H	Inlet/Outlet Header Cast Iron 2"			N/A	N/A	N/A	N/A	N/A	N/A
1	Inlet/Outlet Header Brass 2"			N/A	N/A	N/A	N/A	N/A N/A	N/A
1	Inlet/Outlet Header Cast Iron Tip			N/A N/A	N/A N/A	N/A N/A	N/A N/A	N/A N/A	N/A N/A
4-H	Inlet/Outlet Header Brass Tip Return Header Brass 1 1/4"	N/A	N/A	N/A N/A	N/A	N/A	N/A	N/A	N/A
5-H		IN/A	IN/A	N/A N/A	N/A	N/A	N/A	N/A	N/A
) 5-H	Return Header Cast Iron 2"								
6-H	Return Header Brass 2"			N/A N/A	N/A N/A	N/A	N/A	N/A N/A	N/A N/A
0-11	Return Header Cast Iron Pump			N/A N/A	N/A N/A	N/A	N/A		
7-H	Return Header Brass Pump	N/A	N/A		N/A	N/A	N/A	N/A	N/A
'	Tube Bundle 1 1/4"	IN/A	I IN/A	N/A N/A	N/A	N/A	N/A	N/A	N/A
1	Tube Bundle 2" Tube Bundle 2" Cupro Tip				N/A N/A				N/A N/A
8-H	Heat Exchange Tube	N/A	N/A	N/A N/A	N/A N/A	N/A N/A	N/A N/A	N/A N/A	N/A N/A
8-11		IN/A	I IN/A						
9-H	Heat Exchange Tube Cupro Tip Baffle Kit	N/A	N/A	N/A	N/A	N/A	N/A N/A	N/A	N/A
10-H	Stud Bolt Kit	N/A 001051F	N/A 001051F	N/A 001051F	N/A 001051F	N/A 001051F	001051F	N/A 001051F	N/A 001051F
10-H	Header Gasket	800001B	800001B	800001B	800001B	800001B	800001B	800001B	800001B
11-H 12-H	Sensor Well	007211F	007211F	007211F	007211F	007211F	007211F	007211F	007211F
13-H	Well Retaining Clip	300203	300203	300203	300203	300203	300203	300203	300203
<u> </u>	Twell Retaining Clip				300203	300203	300203	300203	300203

\*FOR ALTITUDES ABOVE 2,000 FEET ABOVE SEA LEVEL, CONSULT THE FACTORY.

CALL	DESCRIPTION	400	260	220	400	E40	625	705	005
OUT	J BOX	199	260	330	400	510	625	725	825
1-J	J Box Nat./Pro. Std.	N/A	N/A	N/A	N/A				
1-5	J Box Nat. IID	N/A	N/A	N/A	N/A	N/A	N/A	N/A	N/A
	J Box Pro. IID, Lockout	N/A N/A	N/A	N/A	N/A N/A	N/A N/A	N/A N/A	N/A N/A	N/A N/A
	J Box Nat. IID (TA, TX) (Not Shown)	IN/A	IN/A	IN/A	IN/A	002409F	002409F	002409F	002409F
	, , , , , , , , , , , , , , , , , , , ,					002409F N/A	002409F N/A	002409F N/A	002409F N/A
	J Box Pro. IID (TA, TX) (Not Shown) J Box C2 (Not Shown)	N/A	N/A	N/A	N/A	N/A N/A	N/A N/A	N/A	N/A
	J Box IRI (Not Shown)	IN/A	IN/A	IN/A	IN/A	N/A N/A	N/A N/A	N/A N/A	N/A N/A
2-J	Transformer 40VA	006533F	006533F	006533F	006533F	006533F	006533F	006533F	006533F
2-3					000333F 007361F				
2.1	Spark Generator C2 & IRI (Not Shown)	007361F	007361F	007361F		007361F	007361F 007377F	007361F	007361F 007377F
3-J	Relay SPST	007377F	007377F	007377F	007377F	007377F		007377F	
	Relay SPDT C2 (Not Shown)	650117	650117	650117	650117	650117	650117	650117	650117
4.1	Relay DPDT IRI (Not Shown)	600158	600158	600158	600158	0000705	0000705	0000705	0000705
4-J	Toggle Switch	008079F	008079F	008079F	008079F	008079F	008079F	008079F	008079F
M	MISCELLANEOUS COMPONENTS	0070475	0070475	0070475	0070475	0070475	0070475	0070475	0070405
1-M	PRV 30 PSI (TA, TD)	007217F	007217F	007217F	007217F	007217F	007217F	007217F	007218F
	PRV 60 PSI (T, TB, TX, TC)	007222F	007222F	007222F	007222F	007222F	007222F	007222F	007222F
l	PRV 125 PSI (WT, THWS, TIP, TIPR)	008091F	007224F	007224F	007224F	007224F	007224F	007224F	007224F
2-M	Deliming Kit	062869F	062869F	062869F	062869F	062869F	062869F	062869F	062869F
3-M	T & P Gauge 0-90 PSI	007205F	007205F	007205F	007205F	007205F	007205F	007205F	007205F
1	T & P Gauge 0-200 PSI	007399F	007399F	007399F	007399F	007399F	007399F	007399F	007399F
4-M	Integral Pump Raytherm**	004844F	004844F	004844F	004844F	004844F	004844F	004844F	004844F
	Integral Pump Hurricane**	004844F	004844F	004844F	004844F	004844F	004844F	004844F	004844F
Р	PILOT								
1-P	Pilot Nat Standing	002412F	002412F	002412F	002412F				
	Pilot Pro Standing	002413F	002413F	002413F	002413F				
2-P	Pilot Nat IID	002234F	002234F	002234F	002234F	002234F	002234F	002234F	002234F
	Pilot Pro IID	002235F	002235F	002235F	002235F	002235F	002235F	002235F	002235F
	Pilot Nat C2 & IRI	002236F	002236F	002236F	002236F	002236F	002236F	002236F	002236F
3-P	Pilot Orifice Nat Standing	600552	600552	600552	600552				
	Pilot Orifice Pro Standing	600148	600148	600148	600148				
4-P	Pilot Orifice Nat IID	600552	600552	600552	600552	600552	600552	600552	600552
	Pilot Orifice Pro IID	600894	600894	600894	600894	600894	600894	600894	600894
	Pilot Orifice Nat C2	600552	600552	600552	600552	600552	600552	600552	600552
5-P	Thermocouple (Standing Pilot)	600003	600003	600003	600003				
6-P	Igniter Standing (Piezo)	N/A	N/A	N/A	N/A	N/A	N/A	N/A	N/A
7-P	Ignition Control IID Nat	N/A	N/A	N/A	N/A	N/A	N/A	N/A	N/A
	Ignition Control IID Pro/Lockout	N/A	N/A	N/A	N/A	N/A	N/A	N/A	N/A
	Ignition Control (C2 & IRI) Complete	008702F	008702F	008702F	008702F	008702F	008702F	008702F	008702F
8-P	Pilot Mounting Bracket Std	303612	303612	303612	303612				
	Pilot Mounting Bracket IID & C2	304666	304666	304666	304666	304666	304666	304666	304666
9-P	Pilot Tube (Specify Length)	400013	400013	400013	400013	400013	400013	400013	400013
10-P	Igniter Wire Std.	600502	600502	600502	600502				
11-P	Igniter Wire IID	N/A	N/A	N/A	N/A	N/A	N/A	N/A	N/A
12-P	Hi Tension Wire	002663B	002663B	002663B	002663B	002663B	002663B	002663B	002663B
13-P	Amplifier Flame Rectification	008092F	008092F	008092F	008092F	008092F	008092F	008092F	008092F
R	REFRACTORY								
1-R	Refractory Kit	001310F	001311F	001312F	001313F	001314F	001315F	001316F	001317F
2-R	Refractory Retainer Kit	001627F	001627F	001627F	001627F	001627F	001627F	001627F	001627F
S	SHEET METAL								
1-S	Jacket Top	N/A	N/A	N/A	N/A	002419F	002420F	002421F	002422F
2-S	Flue Collector	N/A	N/A	N/A	N/A	002425F	002426F	002427F	002428F
3-S	Door Assy.	N/A	N/A	N/A	N/A	N/A	N/A	001838F	001839F
4-S	Access Panel 1 1/4" Header	001842F	001842F	001842F					
5-S	Access Panel 2" Header				001843F	001843F	001843F	001843F	001843F
6-S	Access Panel 2" Header				001844F	001844F	001844F	001844F	001844F
7-S	Control Cover				N/A	N/A	N/A	N/A	N/A
8-S	Pump Cover				002671F	002671F	002671F	002671F	002671F
9-S	J-Box Sheetmetal	N/A	N/A	N/A	N/A	N/A	N/A	N/A	N/A
V	VENTING								
1-V	Stackless Top Kit (Outdoor)	N/A	N/A	N/A	N/A	001103	001104	001105	001106
2-V	Draft Hood (Indoor) *	N/A	N/A	N/A	N/A	* 001457	* 001458	* 001459	* 001460

<sup>\*</sup> Drafthood replacement is taller than the original drafthood by 6-1/4", and will require modification to the vent piping to install.

\*\* For individual pump parts see separate pump parts IPL 9300.100

CALL			PART					T					Т	a					Т	b			
OUT	GAS VALVES		NO.	199	260	330	400	510	625	725	825	510	625		825	199	260	330	400		625	725	825
G	GAS VALVES																						
	Manual "B" Valve	1/8"	007195F					1	1	1	1	1	1	1	1					1	1	1	1
	Manual "A" Valve	1"	007189F	I	l					1	1	1	1	1	1								1
*	Lube/Cock Valve	1"	600324	I	l			2	2	2		2	2	2						2	2	2	
*	Lube/Cock Valve	1 1/4"	600325							<u> </u>	2				2								2
	Pressure Regulator Nat.	1/8"	600217					1	1	1	1	1	1	1	1					1	1	1	1
	Pressure Regulator Pro.	1/8"	003568F					1	1	1	1	1	1	1	1					1	1	1	1
	Pressure Regulator Nat.	1"	007932F					1	1 1	1		1	1	1						1 1	1	1	
*	Pressure Regulator Pro.	1" 1 1/4"	003570F					1	1	1	1	1	1	1						1	1	1	
*	Pressure Regulator Nat. Pressure Regulator Pro.	1 1/4" 1 1/4"	600050 003571F																				
*	Pilot Gas Valve	1/8"	600154					1	1	1	1	1	1	1	1					1	1	1	1
	Pilot Gas Valve	1/8"	600562					'	'			1								'	'	'	¦
	On/Off Valve	3/4"	000302 004876F							l '	'	l '	'	'	l '								Ι'
	Auto On/Off Valve	1"	600011							1	1							1	1	1 1	1		
	Auto On/Off Valve	1 1/4"	600455							'	'							l '		'	ļ .	1	l 1
	Mod. Valve 85-120°F	1/2"	N/A	1			<del>                                     </del>																
	Mod. Valve 85-120°F	3/4"	N/A	I	l																		
	Mod. Valve 85-120°F	1"	N/A	I	l					1								l			l		
	Mod. Valve 120-240°F	1/2"	N/A	1	l					1								l			l		
	Mod. Valve 120-240°F	3/4"	N/A	I	1	1				1								l			l		
	Mod. Valve 120-240°F	1"	N/A	I	l		1	2	2	2	2							l			l		
	Mod. Valve 110-170°F	3/4"	N/A	I	l					1								l			l		
	Mod. Valve 110-170°F	1"	N/A																				
	Mod. Valve 150-210°F	3/4"	N/A																				
	Mod. Valve 150-210°F	1"	N/A																				
	Mod. Valve 140°Max	1/2"	N/A																				
	Mod. Valve 140°Max	3/4"	N/A																				
	Mod. Valve 140°Max	1"	N/A		├	<u> </u>	<b>—</b>	$\vdash$	<u> </u>	<u> </u>	<u> </u>	<u> </u>		_				├		_			<u> </u>
	Comb. Gas Valve (IID) Not	1/2"	N/A	1	4	4																	
	Comb. Gas Valve Pro	3/4"	N/A N/A	1	1	1				1													
	Comb. Gas Valve (IID) Pro	1/2" 3/4"	N/A N/A	1	1	1				1								l			l		l
	Comb. Gas valve (IID) Pro	3/4" 1"	600631	Ι'	Ι'	'				1	1	1	1	1	1								
	Comb. Gas Valve Pro	1"	600631	I	l							1	1					l			l		l
	Comb. Step-Open Valve Nat	3/4"	N/A	H	1	1	$\vdash$		$\vdash$	<del>- '-</del>	<del>                                     </del>	<del>-</del> -	<del>                                     </del>	<del></del>	<del>                                     </del>			$\vdash$		$\vdash$			
	Comb. Step-Open Valve Nat	3/4"	N/A	I	Ι΄.	'				1													
	Comb. Step-Open Valve Pro	3/4"	003569F	I	1	1				1								l			l		
	Comb. Step-Open Valve Pro	3/4"	N/A	I		'																	
	Comb. Step-Open Valve Nat	1"	600870#	I	l		1			1								l			l		l
	Comb. Step-Open Valve Pro	1"	003574F	I	l		1			1													
	Comb. Gas Valve IID Nat	1"	004877F				1	1	1														
	Comb. Gas Valve IID Pro	1"	N/A	I	l		1	1	1	1								l			l		
	Comb. 2-Stage Valve Nat STG	3/4"	004883F	I												1	1						
	Comb. 2-Stage Valve Nat IID	1"	N/A	I	l					1								l		1	1	1	
	Comb. 2-Stage Valve Pro STG	3/4"	003656F	I	l					1						1	1	l			١.		
	Comb. 2-Stage Valve Pro IID	1"	N/A	I	l					1								l .		1	1	1	
	Comb. 2-Stage Valve Nat STG	3/4"	N/A	I	l					1								1			l		Ι.
	Comb. 2-Stage Valve Nat IID	1"	600655	I																			1
	Comb. 2-Stage Valve Pro STG	3/4"	N/A	I	l					1								1			l		1
	Comb. 2 Stage Valve Not STC	1" 1"	601094 N/A	I	l					1									4				1
	Comb. 2-Stage Valve Nat STG Comb. 2-Stage Valve Pro STG	1" 1"	N/A 003558F	I	l					1								l	1 1		l		
*	Actuator, 2-stage	1"	600458	<del>                                     </del>	$\vdash$	-	$\vdash$		$\vdash$	1	<u> </u>	-	$\vdash$	_			-	$\vdash$		1	1	1	1
*	Actuator, Z-stage Actuator, Modulation	1	600458	I	l					1		1	1	1	1			l			'		Ι'
*	Actuator, Modulation w/B3 (600900)		000449 N/A	I	l							I '		'									
*	Actuator On/Off		011908F	I	l			2	2	2	2	1	1	1	1			l		1	1	1	1
*	Gas Vent Valve	3/4"	011908F	I	l			1	1	1	1	1		1							1	1	
*	Gas Valve Body	1"	600467	I	l			2	2	2		i	1	li				l			1		
*	Gas Valve Body	1 1/4"	014015F	I	l			-	-	-	2	I '		"	2						'		1
*	Gas Valve Body	1"	014014F	I	l					1	-	1	1	1	-					1	1	1	1
*	Gas Pressure Switch Low		007187F	l			l	1	1	1	1	1	1	1	1					1	1	1	1
*	Gas Pressure Switch High		007188F	L	L	<u></u>	L	_1	1	1	1	1	1	_1	_1	L		L		1	1	1	1
	*REQUIRED FOR IRI MODELS											_				_		_					_

\*REQUIRED FOR IRI MODELS #CONSULT FACTORY. VALVE NOT AVAILABLE

CALL	Г		PART	1			-	Гс							T	d					_	x	-
OUT	GAS VALVES		NO.	199	260	330			625	725	825	199	260	330		510	625	725	825	510		725	825
G	GAS VALVES		1101	100	200	000	100	10.0	020	120	020	100	200		100		020	120	020	0.0	020	120	020
	Manual "B" Valve	1/8"	007195F					1	1	1	1							1	1	1	1	1	1
	Manual "A" Valve	1"	007189F								1							1	1	1	1	1	1
*	Lube/Cock Valve	1"	600324					2	2	2										2	2	2	
*	Lube/Cock Valve	1 1/4"	600325								2												2
	Pressure Regulator Nat.	1/8"	600217					1	1	1	1							1	1	1	1	1	1
	Pressure Regulator Pro.	1/8"	003568F					1	1	1	1							1	1	1	1	1	1
	Pressure Regulator Nat.	1"	007932F																	1	1	1	
	Pressure Regulator Pro.	1"	003570F																	1	1	1	
*	Pressure Regulator Nat.	1 1/4"	600050								1												1
*	Pressure Regulator Pro.	1 1/4"	003571F							<u> </u>	1												1
*	Pilot Gas Valve	1/8"	600154					1	1	1	1							١.	١.		١.,	١. ا	
	Pilot Gas Valve	1/8"	600562			١,		١,	١,		1							1	1	1	1	1	1
	On/Off Valve	3/4"	004876F			1	1	1	1														
	Auto On/Off Valve	1"	600011							1	4												
	Auto On/Off Valve Mod. Valve 85-120°F	1 1/4" 1/2"	600455 N/A							1	1												
	Mod. Valve 85-120 F	3/4"	N/A N/A	1		1		1	1		1			l		1			1		l		
	Mod. Valve 85-120 F	3/4 1"	N/A N/A	1	l	1		1	l		1			l	l	1		1	1		l		
	Mod. Valve 33-120 1	1/2"	N/A N/A	1	l	1		1	l		1			l	l	1		1	1		l		
	Mod. Valve 120-240°F	3/4"	N/A	1		1		1	1		1			l		1			1		l		
	Mod. Valve 120-240 F	1"	N/A	1		1		1	1		1			l		1			1		l		
	Mod. Valve 110-170°F	3/4"	N/A																				
	Mod. Valve 110-170°F	1"	N/A																				
	Mod. Valve 150-210°F	3/4"	N/A																				
	Mod. Valve 150-210°F	1"	N/A																				
	Mod. Valve 140°Max	1/2"	N/A									1											
	Mod. Valve 140°Max	3/4"	N/A										1	1									
	Mod. Valve 140°Max	1"	N/A												1	2	2	2	2				
	Comb. Gas Valve Nat	1/2"	N/A									1											
	Comb. Gas Valve (IID) Nat	3/4"	N/A	1	1	1	1					1	1	1									
	Comb. Gas Valve Pro	1/2"	N/A									1											
	Comb. Gas Valve (IID) Pro	3/4"	N/A	1	1	1	1					1	1	1									
	Comb. Gas Valve Nat	1"	600631								1							1	1	1	1	1	1
	Comb. Gas Valve Pro	1"	600692								1							1	1	1	1	1	1
	Comb. Step-Open Valve Nat	3/4"	N/A			1							1	1									
	Comb. Step-Open Valve Nat	3/4"	N/A	1	1																		
	Comb. Step-Open Valve Pro	3/4"	003569F			1							1	1									
	Comb. Step-Open Valve Pro	3/4"	N/A	1	1										١								
	Comb. Step-Open Valve Nat	1"	600870#				1								1								
	Comb. Step-Open Valve Pro	1"	003574F	_			1	<u> </u>	L.	<u> </u>					1	<u> </u>	L.	_					
	Comb. Gas Valve IID Nat	1"	004877F	1	l	1		1 1	1 1	1	1			l	l	1 1	1	1	1		l		
	Comb. 3 Store Valve Not STC	1"	N/A	1	l	1		1	1	1	1			l	l	1	1	1	1		l		
	Comb. 2-Stage Valve Nat STG Comb. 2-Stage Valve Nat IID	3/4" 1"	004883F N/A	1	l	1		1	l		1			l	l	1		1	1		l		
	Comb. 2-Stage Valve Nat IID Comb. 2-Stage Valve Pro STG	3/4"	003656F	1	l	1		1	l		1			l	l	1		1	1		l		
	Comb. 2-Stage Valve Pro STG	3/4 1"	003656F N/A	1	l	1		1	l		1			l	l	1		1	1		l		
	Comb. 2-Stage Valve Nat STG	1 3/4"	N/A N/A	1	l	1		1	l		1			l	l	1		1	1		l		
	Comb. 2-Stage Valve Nat IID	3/ <del>4</del> 1"	600655	1	l	1		1	l		1			l	l	1		1	1		l		
	Comb. 2-Stage Valve Pro STG	3/4"	N/A	1		1		1	1		1			l		1			1		l		
	Comb. 2-Stage Valve Pro IID	1"	601094	1	l	1		1	l		1			l	l	1		1	1		l		
	Comb. 2-Stage Valve Nat STG	1"	N/A	1	l	1		1	l		1			l	l	1		1	1		l		
	Comb. 2-Stage Valve Pro STG	i"	003558F	1	l	1		1	l		1			l	l	1		1	1		l		
*	Actuator, 2-stage	1"	600458	1	$\vdash$		<del>                                     </del>	$\vdash$		<del>                                     </del>					$\vdash$	$\vdash$			$\vdash$				
*	Actuator, Modulation	•	600449	1	l	1		1	l		1			l	l	1		1	1		l		
*	Actuator, Modulation w/B3 (600900)		N/A	1	l	1		1	l		1			l	l	1		1	1	1	1	1	1
*	Actuator On/Off		011908F	1	l	1		1	1	1	1			l	l	1		1	1	1	1	1	1
*	Gas Vent Valve	3/4"	011913F					1	1	1	1			l						1	1	1	1
*	Gas Valve Body	1"	600467	1	l	1		1	1	1	1			l	l	1		1	1		l		
*	Gas Valve Body	1 1/4"	014015F	1	l	1		1	l		1			l	l	1		1	1		l		2
*	Gas Valve Body	1"	014014F	1	l	1		1	l		1			l	l	1		1	1	2	2	2	
*	Gas Pressure Switch Low		007187F	1				1	1	1	1									1	1	1	1
*	Gas Pressure Switch High		007188F	1	l	1		1	l		1			l	l	1		1	1	1	1	1	1
	*REQUIRED FOR IRI MODELS																		_	_			

\*REQUIRED FOR IRI MODELS #CONSULT FACTORY. VALVE NOT AVAILABLE

CALL			PART				W								TH							TI						TIF		_	
OUT	GAS VALVES		NO.	199	260	330	400	510	625	725	825	199	260	330	400	510	625	725	825	330	400	510	625	725	825	330	400	510	625	725	825
G	GAS VALVES																														
	Manual "B" Valve	1/8"	007195F					1	1	1	1					1	1	1	1			1	1	1	1			1	1	1	1
	Manual "A" Valve	1" 1"	007189F					١,	_	٦	1			l		١	ا ۾ ا	1	1			ا ۾ ا	_	1	1			ا ۾ ا	ا ہ ا	1	1
	Lube/Cock Valve		600324					2	2	2	٦			l		2	2	2	2			2	2	2	2			2	2	2	_
	Lube/Cock Valve	1 1/4" 1/8"	600325 600217	-	-			1	1	1	2	-	-	├	_	4	4	4	_	-	$\dashv$	4	4	1		_		4	4		2
	Pressure Regulator Nat. Pressure Regulator Pro.	1/8"	003568F					1   1	1	1   1	1 1			l		1	1		1				1		1   1			1		1 1	1
	Pressure Regulator Nat.	1"	003308F 007932F						1		l '			l		1			'				1		'				1	1	
	Pressure Regulator Pro.	1"	0079321 003570F					Ι'n	¦					l		1							1					╎╎			
*	Pressure Regulator Nat.	1 1/4"	600050					l '	١.	Ι'.	1			l		' '	'	l ' l	1			'	•	'	1			'	'	' !	1
*	Pressure Regulator Pro.	1 1/4"	003571F								Ιi			l					i												1
*	Pilot Gas Valve	1/8"	600154	1				1	1	1	1	1	$\vdash$	$\vdash$	$\vdash$	1	1	1	1	$\dashv$	$\dashv$	1	1	1	1			1	1	1	1
	Pilot Gas Valve	1/8"	600562					`	l .	Ι΄.	Ιi			l			·	انا	1			·		ΙiΙ	i				·	1	1
	On/Off Valve	3/4"	004876F			1	1	1	1		<u> </u>			l				•													
	Auto On/Off Valve	1"	600011											l																	
	Auto On/Off Valve	1 1/4"	600455							1	1			l																	
	Mod. Valve 85-120°F	1/2"	N/A									1																			
1	Mod. Valve 85-120°F	3/4"	N/A	l							l		1	1																	
1	Mod. Valve 85-120°F	1"	N/A	l							l				1	2	2	2	2												
	Mod. Valve 120-240°F	1/2"	N/A	l						l																					
	Mod. Valve 120-240°F	3/4"	N/A	l						l																					
1	Mod. Valve 120-240°F	1"	N/A	l							l																				
	Mod. Valve 110-170°F	3/4"	N/A											l						1											
	Mod. Valve 110-170°F	1"	N/A											l							1	2	2	2	2						
	Mod. Valve 150-210°F	3/4"	N/A											l												1					
	Mod. Valve 150-210°F	1"	N/A											l													1	2	2	2	2
	Mod. Valve 140°Max	1/2"	N/A											l																	
	Mod. Valve 140°Max	3/4"	N/A											l																	
	Mod. Valve 140°Max	1"	N/A							<u> </u>		_	ļ	_							_									ш	
	Comb. Gas Valve Nat	1/2"	N/A	١.	١.	١.						1	١.,	L																	
	Comb. Gas Valve (IID) Nat	3/4"	N/A	1	1	1	1					1	1	1						1						1					
	Comb. Gas Valve Pro	1/2" 3/4"	N/A	١,	١,	١,	1					1	١,	1						1						1					
	Comb. Gas Valve (IID) Pro	3/4 1"	N/A 600631	1	1	1	'				١,	l '	1	'				,	4	' I				1	,	'					1
	Comb. Gas Valve Nat Comb. Gas Valve Pro	1"	600692											l				1	1					1	1					1	1
	Comb. Step-Open Valve Nat	3/4"	N/A	-		1		<u> </u>		┢	⊬	-	1	1	$\vdash$		-	$\vdash$	_	1	$\dashv$			-	-	1		-		$\vdash$ $\vdash$	
	Comb. Step-Open Valve Nat	3/4"	N/A N/A	1	1	'							'	Ι'						'						'					
	Comb. Step-Open Valve Pro	3/4"	003569F	l '	Ι'	1							1	1						1 I						1					
	Comb. Step-Open Valve Pro	3/4"	N/A	1	1	١.							Ι'	Ι'						' I						'					
	Comb. Step-Open Valve 116	1"	600870#	l '	Ι'		1							l	1						<sub>1</sub>						1				
	Comb. Step-Open Valve Pro	1"	003574F											l							¦										
	Comb. Gas Valve IID Nat	1"	004877F	<del>                                     </del>	<u> </u>		<del>'</del>	1	1	1	$\vdash$	┢	<del>                                     </del>	$\vdash$	1	1	1	$\vdash$		-	1	1	1		$\vdash$		1	1	1	$\vdash$	
1	Comb. Gas Valve IID Nat	1"	N/A	l				1	1		l						1				1		1				1	i			
1	Comb. 2-Stage Valve Nat STG	3/4"	004883F	l					Ι΄.	Ι΄.	l										.		'								
1	Comb. 2-Stage Valve Nat IID	1"	N/A	l							l																				
1	Comb. 2-Stage Valve Pro STG	3/4"	003656F	l							l																				
	Comb. 2-Stage Valve Pro IID	1"	N/A	l						l																					
1	Comb. 2-Stage Valve Nat STG	3/4"	N/A	l							l																				
1	Comb. 2-Stage Valve Nat IID	1"	600655	l							l																				
	Comb. 2-Stage Valve Pro STG	3/4"	N/A	l						l																					
1	Comb. 2-Stage Valve Pro IID	1"	601094	l							l																				
	Comb. 2-Stage Valve Nat STG	1"	N/A	l						l																					
	Comb. 2-Stage Valve Pro STG	1"	003558F	<u>L</u>	<u>L</u> _	L_		L	L	<u>L</u> _	L	L	L	L_				<u> </u>													
*	Actuator, 2-stage	1"	600458																												
*	Actuator, Modulation		600449	l							l					1	1	1	1			1	1	1	1			1	1	1	1
*	Actuator, Modulation w/B3 (600900)		N/A	l							l																				
*	Actuator On/Off		011908F	l				1	1	1	1					1	1	1	1			1	1	1	1			1	1	1	1
*	Gas Vent Valve	3/4"	011913F	l				1	1	1	1					1	1	1	1			1	1	1	1			1	1	1	1
*	Gas Valve Body	1"	600467	l				1	1	1						1	1	1				1	1	1				1	1	1	
*	Gas Valve Body	1 1/4"	014015F	l							1		l						1						1					1 1	1
*	Gas Valve Body	1"	014014F		<u> </u>								<u> </u>																	ш	
*	Gas Pressure Switch Low		007187F	l				1	1	1	1					1	1	1	1			1	1	1	1			1	1	1	1
*	Gas Pressure Switch High		007188F					1	1	1	1					1	1	1	1			1	1	1	1			1	1	1	1
	*REQUIRED FOR IRI MODELS																														

\*REQUIRED FOR IRI MODELS #CONSULT FACTORY. VALVE NOT AVAILABLE



www.raypak.com